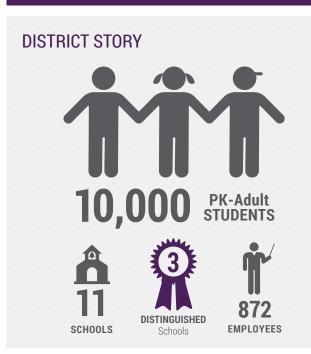

Beaumont USD 2017-18 Highlights







Å

60%







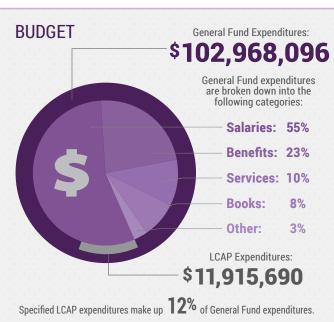
Equity Focus

Targeted actions & services to deliver equitable students resources

Build Strategic Systems

Focused approach to close achievement gaps & prepare students for 21st Century demands

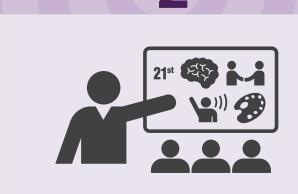








*	HIGHLIGHTED ACTIONS, EXPENDITURES 8	x TARGETS	•
	1.1 - Counselors, psychologist, and	\$880,157	\$ 1
	behavior management support		FY
	1.2 - Additional campus supervisors	\$45,450	(A)
	1.3 - Align programs & support across	\$175,887	\$
	the district		Ħ
	1.4 - Additional assistant principals	\$986,825	\$
	1.5 - Increase parent outreach & support	\$351,053	Low Income
	including additional school clerks		Foster
	1.7 - Parent engagement &	\$160,933	Youth
	expanded learning		English
	1.8 - College & career activities	\$20,000	Learner
	1.9 - Secondary school resource officer	\$160,000	
	1.10 - Improved attendance incentives	\$20,000	\$
	1.15 - Alternative to Suspension	\$329,219	\$
	classrooms		T
4			- +



GOAL

GOAL

\$6,765,533

\$1.542.673

21st Century Learning for Academic Achievement

HI	GHLIGHTED OUTCOMES & METRI	CS +
	INCREASE ELA & MATH ASSESSMENT SCORES	for all student groups
A	MAINTAIN ENGLISH LEARNER PROGRESS	= 🔊
FA.	INCREASE ENGLISH LEARNER PROFICIENCY	∓ 70%
*	INCREASE EL RECLASSIFICATION	∓ 70%
	INCREASE GRADUATION RATE	∓ 93%+

	1.15 - Alternative to Suspension	₹529,219	V
	classrooms		Ħ
*	HIGHLIGHTED ACTIONS, EXPENDITURES 8	TARGETS	•
	2.1 - Equity initiatives	\$51,856	\$
	2.2 - Maintain world language & all day K	\$1,702,589	Low Income
	2.3 - Site allocations	\$1,200,000	
	2.4 - Instructional coaches	\$1,035,086	Youth
	2.5 - Supplemental software	\$150,000	English Learner
	2.6 - Provide resident substitutes	\$65,205	Learner
	2.7 - TK-12 programs development	\$171,786	
	2.8 - Staff support college	\$252,334	
	& career readiness		
	2.9 - Support English Learners	\$208,368	e A
	& their families		€.A
	2.10 - Additional counseling services	\$695,240	\$
	2.11 - Summer & after-school programs	\$558,051	Ħ
	2.12 - Professional learning for high	\$363,068	(A)
	impact instructional practices		

00/12		Ģ1,042,010
	-\\\\\\\\\\\\\\\\\\\\\\\\\\\\\\\\\\\\\	
Opti E	mum Lea nvironme	rning nt

Н	IGHLIGHTED OUTCOMES & METR	ics •*
Ť	MAINTAIN STANDARDS- ALIGNED MATERIALS ACCESS	=100%
26	MAINTAIN GOOD FACILITY RATINGS	=
	MAINTAIN APPROPRIATELY CREDENTIALED & EL CERTIFIED TEACHERS	=100%
2015	MAINTAIN YEAR 2 TEACHER INDUCTION PROGRAM COMPLETION	=100%

HIGHLIGHTED ACTIONS, EXPENDITURES 8	& TARGETS	•
3.1 - Comprehensive beginning teacher	\$253,715	S LI
coaching & support		(A) EL
3.2 - Home to school transportation	\$610,292	\$
3.3 - Wireless internet for students	\$50,000	Low Income
without access at home (hotspots)		
3.4 - Instructional support services,	\$628,666	S
business services, & human		İ
resources oversee & support		
LCAP/LCFF implementation		



Beaumont Unified School District, 350 West Brookside Ave., Beaumont, CA 92223; (951) 845-1631; www.beaumont-ca.schoolloop.com; CDS# 33669930000000. ©2017 solutions@goboinfo.com, (888) 938-7779



For additional LCAP resources click or scan the QR code or go to www.goboinfo.com and search for your district



