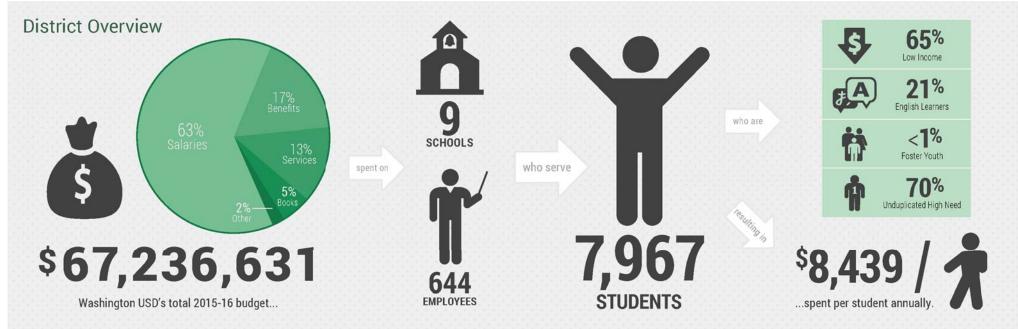

Local Control and Accountability Plan

Washington USD 2016-17 Highlights Page 1 of 2









HIGHLIGHTED ACTIONS, EXPENDITURES 8	& TARGETS	•				
1.1 - Standards-aligned instructional	\$1,290,000	**				
materials (new math curriculum)		All Students				
1.2 - Develop & refine student	\$75,000	000				
performance analysis systems						
1.3 - Continue WUSD's Technology	\$900,000					
Plan implementation						
1.4 - Continue Pre-K & TK early literacy	N/C					
programs (structured play)						
1.5 - Illuminate formative assessments	\$47,868					
1.6 - Continue WUSD's Seal of Biliteracy	\$2,000					
1.7 - Implement Get Focused, Stay Focused	\$60,000					
1.8 - Special Education Services training	\$1,440	X				
for site administration & SST teams		SPED				
1.9 - Site allocations to support	\$300,000	202				
unduplicated students						
	 1.1 - Standards-aligned instructional materials (new math curriculum) 1.2 - Develop & refine student performance analysis systems 1.3 - Continue WUSD's Technology Plan implementation 1.4 - Continue Pre-K & TK early literacy programs (structured play) 1.5 - Illuminate formative assessments 1.6 - Continue WUSD's Seal of Biliteracy 1.7 - Implement Get Focused, Stay Focused 1.8 - Special Education Services training for site administration & SST teams 1.9 - Site allocations to support 	materials (new math curriculum) 1.2 - Develop & refine student performance analysis systems 1.3 - Continue WUSD's Technology Plan implementation 1.4 - Continue Pre-K & TK early literacy programs (structured play) 1.5 - Illuminate formative assessments 1.6 - Continue WUSD's Seal of Biliteracy 1.7 - Implement Get Focused, Stay Focused 1.8 - Special Education Services training for site administration & SST teams 1.9 - Site allocations to support \$75,000 \$900,000 \$900,000 \$47,868 \$2,000 \$1,440				

Local Control and Accountability Plan

Washington USD 2016-17 Highlights Page 2 of 2



INVESTING GOAL \$1.314.658



A-G O

FULL IMPLEMENTATION OF CA STATE & ELD STANDARDS

INCREASE A-G

COMPLETION RATES

INCREASE CTE

COMPLETION RATE

INCREASE AP EXAM

PASS RATE

EXPAND VAPA INSTRUCTION TO K-12TH GRADES

HIGHLIGHTED OUTCOMES & METRICS


















Educational Opportunities GOAL



High Quality Teaching & Learning





Positive School Climate





Increase Community Engagement

INVESTING

\$1.312.565

PROPRIATELY EDENTIALED & **GNED TEACHERS**

HIGHLIGHTED OUTCOMES & METRICS

95%

0



HIGHLIGHTED OUTCOMES & METRICS

DECREASE SUSPENSIONS

& EXPULSIONS







HIGHLIGHTED OUTCOMES & METRICS



INCREASE ENROLLMENT IN PARENT UNIVERSITY, LATINO FAMILY LITERACY & PIQE



		DAY	PAF	RTICII	PATIC)N		100	
HIGHLIG	HTED	ACTIO	ONS,	EXP	ENDIT	URES	& TAR	GETS	
D '1	12.5	D (1.0	1		00.0	0 4 4 0	

GFSF TEACHERS PD

3.1 - Provide quality Professional Development 943,440 3.2 - Recruit, retain & sustain effective teachers \$25.000 3.3 - Utilize Program Specialists to support \$103,450 CA State Standards implementation

100%

■ 10 Students HIGHLIGHTED ACTIONS, EXPENDITURES & TARGETS 4.1 - Implement behavior management system \$41.141 4.2 - Classified Employee professional \$30.000 development (5 instructional aides) 4.3 - Health Aides oversee medical conditions \$181,602

HIGHLIGHTED ACTIONS. EXPENDITURES & TARGETS 5.1 - Administrator of Communication &

\$124.889 Community Outreach 5.2 - Engage LCAP Parent Advisory Committee \$12,000 5.3 - Parent Trainings via Parent University \$59,000



Washington Unified School District, 930 Westacre Rd, West Sacramento, CA 95691, (916) 375-7600, www.wusd.k12.ca.us CDS# 57726940000000.



