



District Overview



2 F/H Combo:

Adult:

3 Ungraded:

0 Charter:

High School:


Elementary:

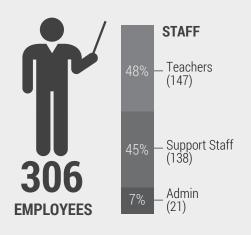
Preschool:

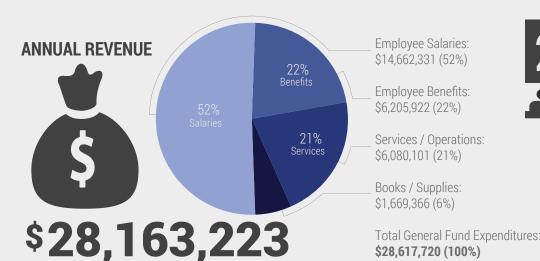
Middle:

815 DISTRICT API






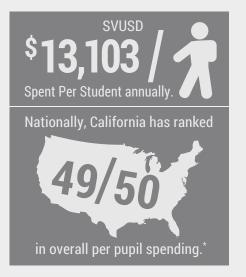





0

21 STUDENTS PER TEACHER





Silver Valley Unified School District, 35320 Daggett Yermo Rd., Yermo, CA 92398-0847; Phone: (760) 254-2916; Website: www.svusdk12.net; CDS# 3673890.








1

815 API - Highest District Academic Performance Index in High Desert (12 Districts).













WORKSHOPS Held



COMMENTS Received



Engaged



REVIEWS Performed



BOARD MEETINGS Convened



GROUPS Involved

Groups include: Parents, Students, Classified Staff, Certificated Staff. Community, CSEA, Teachers Union (SVEA), Military Liaison, Management, Trustees, District Strategic Planning Team.



Checklist of Items Shared:

- District Profile Data
- State Education Priorities
- LCAP & LCFF Overview
- School Site Plans
- Student Achievement Data
- Attendance Data
- Suspension / Expulsion Data
- RTI Data
- Technology Software / Hardware Data



SVUSD has informed, consulted, and involved school stakeholders in the process of creating the LCAP as summarized above. Communications to stakeholders includes:





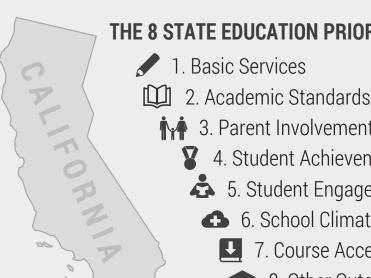






District website, telephone / word-of-mouth, email, fliers, and meetings.

State & Local Priorities





3. Parent Involvement

4. Student Achievement

5. Student Engagement

6. School Climate

7. Course Access

8. Other Outcomes

Each State Priority must be addressed. and is grouped as:

Conditions .earning



Pupil Outcomes



Engagement



1. Student Achievement

& TOP LOCAL PRIORITIES

2. Technology for Learning

3. Student Support

4. District Stability

©2014 solutions@goboinfographics.com



















NEED - 1.0

A balanced curriculum with clear, consistent expectations and accountability for all students to learn and for all students to attain proficiency or better in reading and mathematics.

GOAL - 1.1

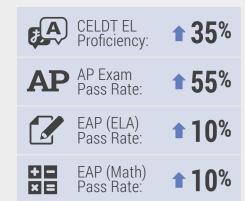
All students will achieve proficiency or better in ELA and Mathematics while receiving appropriate academic supports and a well balanced course of study, including Career Technical Education.



METRICS & OUTCOMES (2014-15) - 1.2

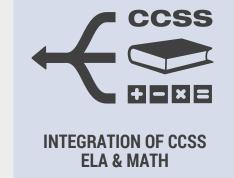


IMPROVED STAFF SURVEY RESULTS





READING SCORES







SUBGROUPS SERVED



All Students





High Poverty



SCHOOLS





All - 100%

©2014 solutions@



2. Academic Standards

3. Parent

4. Student Achievement

5. Student Engagement





NEED - 2.0

To continue developing technology expertise due to the expanding resources available only through technology use. A technology plan was developed in 2013 to provide priority structures for the use of available funds.

GOAL - 2.1

Increase the quantity and quality of technology usage to support student learning, instructional effectiveness, monitoring of student progress, and communicating with stakeholders.

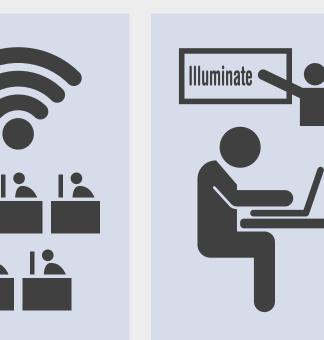
METRICS & OUTCOMES (2014-15) - 2.2

MORE TECHNOLOGY

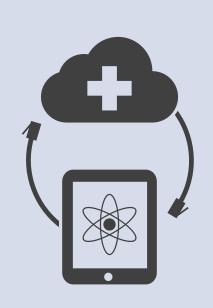
DEVICES & INTERNET

ACCESS IN CLASSROOMS





ALL TEACHERS & STAFF TRAINED ON NEW STUDENT DATA SYSTEM



UPGRADED TECHNOLOGY INFRASTRUCTURE TO DEVELOP 21ST CENTURY LEARNING SKILLS

SUBGROUPS SERVED



All Students



English Language Learners



High Poverty



Foster Youth

SCHOOLS







All - **100%**

©2014 solutions@ goboinfographics.com


















NEED - 3.0

Provide a safe and equitable environment in which students receive academic, emotional and physical support to meet the challenges of the future.

GOAL - 3.1

Increase staff/and families ability to support student academic, social/emotional and physical needs.

METRICS & OUTCOMES (2014-15) - 3.2

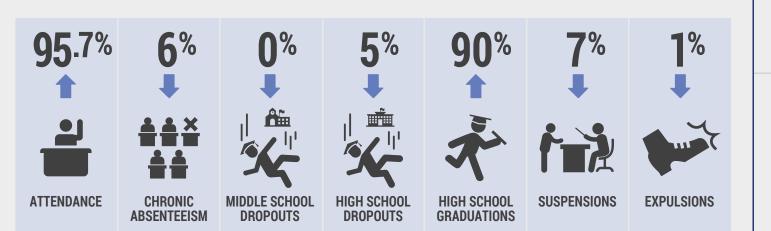




INCREASED PARENT/FAMILY EDUCATION & INVOLVEMENT



STUDENTS FEEL SAFE, SECURE AND **CONNECTED TO SCHOOL**



SUBGROUPS SERVED







High Poverty



Foster Youth

SCHOOLS







@2014 solutions@ goboinfographics.com



NEED - 4.0

To implement standard operating procedures that are equitable, accountable and adaptable to improve district stability.

GOAL - 4.1

Build individual leadership skill of teachers, administrators and parents for fostering positive relationships, effective communication, and creating a culture of recognition and excellence.

METRICS & OUTCOMES (2014-15) - 4.2






















High Poverty



SCHOOLS





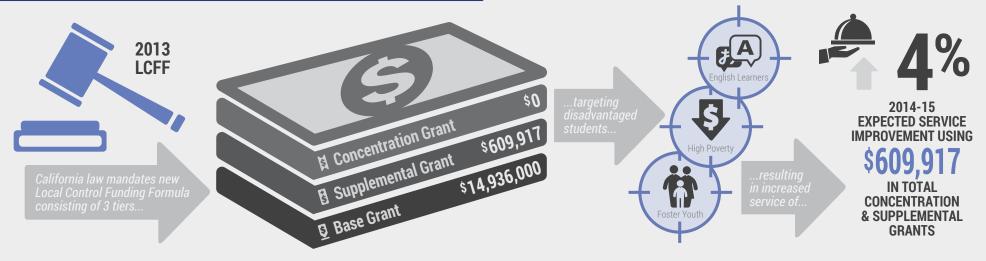




3. Actions, Services & Expenditures

Silver Valley Unified School District 2014-15 LCAP

Page 8



© Goal	Action / Service - Year 1	Amount Amount	T arget	Budget Source	
ELA & MATH PROFICIENCY	 1.1 - Teachers & staff to attend trainings (substitute costs). - Associated Health & Welfare Benefits. 1.2 - Consultants plan, deliver, evaluate PD & changes in teacher instructional practice. 1.3 - Purchase CCSS instructional materials & curriculum support. 1.4 - Develop Pacing Guides & Benchmark Assessments (teacher release time & stipends). - Associated Health & Welfare Benefits. 1.5 - Consultants to facilitate development/revision of pacing guides & common assessments. 1.6 - RTI certificated salaries (4 FTE). - Associated Health & Welfare Benefits. 1.7 - Staff development on RTI programs (release time). - Associated Health & Welfare Benefits. 1.8 - Instructional materials for RTI programs. 1.9 - Skills & interest inventory software (Naviance - college / career planning, SVHS, AEC). 1.10 - Staff Development for Naviance implementation. 1.11 - Online CTE Courses from District approved providers (SVHS, AEC). 1.12 - Staff Development for Online Software Implementation. 	\$42,500 \$7,500 \$350,000 \$350,000 \$30,000 \$15,000 \$30,000 \$210,000 \$77,000 \$2,500 \$400 \$6,500 \$6,000 \$7,500 \$10,000 \$3,000	All Students	1000 3000 5800 4000 1000 3000 7000 4000 1000 5800 5800 5800 5800 5800 5800 5	· · · · · · · · · · · · · · · · · · ·
			@2014 polytion	s@aoboinfoaraphics.co	o.m

3. Actions, Services & Expenditures (Continued)

© Goal	Action / Service - Year 1	Amount Amount	Target	Source
ELA & MATH PROFICIENCY (continued)	 1.13 - Teachers & aides to attend training (release time or extra pay as identified by each site). - Associated Health & Welfare Benefits. 1.14 - Materials to develop lessons using GLAD and UDL strategies. 1.15 - GLAD & UDL Training by certified consultants. 1.16 - Certificated salaries for summer school. 1.17 - Classified salaries for summer school. - Associated Health & Welfare Benefits. 1.18 - Instructional materials for summer school. 1.19 - Transportation for summer school. 1.20 - Purchase licenses & curriculum (Read 180 / System 44 Next Generation, Waterford & Successmaker). 1.21 - Staff development (Read 180 / System 44 Next Generation, Waterford & Successmaker). 1.22 - Purchase AVID Curriculum & Instructional Materials (FIMS). 1.23 - AVID Participation Fee & College Tutors. 1.24 - Staff Development - Summer Institute, AVID Workshops. 1.25 - Provide before / after school intervention/enrichment opportunities (YES, NES). - Associated Health & Welfare Benefits. 1.26 - Before / after school program curriculum & instructional materials. 1.27 - Add additional certificated TK teacher (FTE - YES, NES). - Associated Health & Welfare Benefits. 	\$5,000 \$1,000 \$4,000 \$20,000 \$20,000 \$18,000 \$6,000 \$29,000 \$14,000 \$20,000 \$10,000 \$10,000 \$10,000 \$50,000 \$65,000 \$25,000	English Learners, Foster Youth, Low Income	1000 ♣ 3000 ♣ 4000
INCREASE TECHNOLOGY USE	 2.1 - Illuminate software for student data. 2.2 - PD to implement Illuminate Data System for teachers & staff. 2.3 - Purchase iPad/Notebook Centers for classrooms throughout District. 2.4 - Lease new student desktops, teacher laptops, computer labs (FIMS, TVIS). 2.5 - Connectivity infrastructure (cabling, switchgear, etc). 2.6 - Central management system training to track hardware and software. 2.7 - Purchase iPads and apps for all teachers. 2.8 - Purchase a Device Management Program. 2.9 - PD on classroom iPad instructional strategies (teachers & admin). 	\$13,500 \$4,500 \$329,000 \$300,000 \$975,000 \$12,000 \$22,000 \$80,000 \$10,000	All Students	4000

6 Goal	Action / Service - Year 1	Amount	\(\rightarrow\) Target	Source
INCREASE STUDENT SUPPORT	 3.1 - PBIS trainings (substitute teachers for release time). - Associated Health & Welfare Benefits. 3.2 - PD on SWIS program to track PBIS effectiveness. 3.3 - Purchase social skills intervention curriculum & materials. 3.4 - Staff development for social skills curriculum implementation. 3.5 - Purchase 5 site licenses of SWIS data system. 3.6 - Site strategic planning preparation & participation (substitute teachers for release time). - Associated Health & Welfare Benefits. 3.7 - Curriculum and instructional materials for parent training. 3.8 - Parent trainings expenses (child care, translators, refreshments). 3.9 - Contract with consultants to facilitate trainings. 	\$5,000 \$800 \$2,500 \$5,000 \$5,000 \$3,750 \$3,500 \$5,000 \$10,000 \$10,000	All Students	1000
FOSTER A CULTURE OF EXCELLENCE	 4.1 - Staff leadership PD trainings as necessary (substitute employees). - Associated Health & Welfare Benefits. 4.2 - Provide Leadership PD at all levels of the organization. 4.3 - Leadership development trainings (consultants/coaches, registration fees). 	\$8,000 \$1,200 \$20,000 \$20,000		1000 * 3000 * 5800 * 5800 *
This infographic provides a high-le details, please refer to the accompa	vel summary only. For more specific anyling LCAP narrative plan. Total 2014-15 LCAP Expenditures:	\$3,314,150	S	

Abbreviations: AEC (Alternative Education Center), AP (Advanced Placement), API (Academic Performance Index), AVID (Advancement Via Individual Determination), CCSS (Common Core State Standards), CDS (County/District/School code), CELDT (California English Language Development Test), CSEA (California School Employees Association), CTE (Career Technical Education), EAP (Early Assessment Program), EL (English Learner), ELA (English-Language Arts), FIMS (Fort Irwin Middle School), FTE (full-time equivalent), GLAD (Guided Language Acquisition Design), LCAP (Local Control Accountability Plan), LCFF (Local Control Funding Formula), NES (Newberry Elementary School), PBIS (Positive Behavioral Interventions and Supports), PD (Professional Development), RTI (Response to Intervention), SVHS (Silver Valley High School), SVUSD (Silver Valley Unified School District), SWIS (School-Wide Information System), TK (Transitional Kindergarten), TVIS (Tiefort View Intermediate School), UDL (Universal Design for Learning), WASC (Western Association of Schools and Colleges), YES (Yermo Elementary School).

©2014 solutions@goboinfographics.com

Budget Object Codes:

1000-1999 Certificated Personnel Salaries 2000–2999 Classified Personnel Salaries

3000-3999 Employee Benefits

4000-4999 Books and Supplies

5000-5999 Services & Other Expenditures

6000-6999 Capital Outlay